ASPECTS OF POST-SOVIET ECONOMY AGAINST THE BACKGROUND OF THE ASSOCIATE AGREEMENT WITH THE EUROPEAN UNION

Tamaz ZUBIASHVILI

Ivane Javakhishvili Tbilisi State University, Georgia zubtamaz@yahoo.com

Abstract

After the collapse of the Soviet Union, at the beginning of the 1990s, Georgia regained its independence and began the process of building a market economy. It went quite painfully and was compounded by internal and external conflicts. There were dismal failures and successes in the economy. In 2012, as a result of democratic elections, new forces came to power in the country. From then on, business was no longer subject to political pressure, confiscation of private property by the government and people close to it ended, the court was given the opportunity to make fair decisions, the medium-term program for socio-economic development was formulated, and more attention was paid to the development of economy's real estate sector. The integration with the European Union has gained an irreversible nature: the growth rate of GDP hovered around 3% and the average annual inflation rate did not exceed 2-2.4%. Since 2008, the volume of foreign direct investment reached its highest level, export indicators significantly increased, the share of foreign trade in the EU increased, the employment rate increased 12.4% (from 16.3% in 2010), and the volume of state debt and the ratio to the GDP became stable. Particular attention was paid to the realization of social programs in the condition of small incomes and pension.

Unfortunately, due to low incomes, a large part of the population is employed abroad, and the volume of their remittances is growing. According to the 2015 population census, there was a 17% reduction in population size. The integration into the European Union opens up new opportunities for the country, but only through hard work will it be possible to achieve the "economic convergence criteria."

Keywords: Post-Soviet economy, Georgia, associate agreement with the European Union, Maastricht, convergence criteria.

JEL Classification: O1, O5, P2,

I. INTRODUCTION

Soviet Georgia in the former Soviet Union was distinguished by its advanced economy. At the beginning of the 1990s, at the early stage of the restoration of independence, the country's economy contracted approximately 3 times and, finally, the country reached the 1990 level too late. This was the most difficult stage of building a market economy, which was accompanied by a lack of experience, internal conflicts, violation of territorial integrity, interrupted traditional ties, the most acute financial problems, disrupted monetary system, mental reasoning, etc. (Atanelishvili, 2006, 2013; Basilia, Silagadze, Chikvaidze, 2001; Silagadze, Beridze, 1996; Silagadze, Tokmazishvili, Atanelishvili, 2014; Silagadze, 2011, 2012, 2013; 41).

The situation has improved in recent years, and the vector of European integration has become more definite - Georgia became an associate member of the European Union. Under these conditions, the country faces new challenges, including the achievement of the level of European competitiveness, among others. (Silagadze, 2010, 2014; Silagadze, Atanelishvili, 2010, 2014; Silagadse, Tokmazishvili, 2008, 2009; Silagadze, N., 2011).

Against this background, what are the current trends in Georgia's economy? A lot of scientific works are dedicated to the study of various aspects of this problem (1-40).

II. GENERAL ANALYSIS

Georgia is an ancient country with a rich history and a small size of territory. It is located at the crossroads of Asia and Europe and occupies a very important geo-strategic area of the Great Silk Road. The country's territory is about 70 thousand square kilometers. Unfortunately about 20% of its territory is occupied by Russia. As of January 1, 2016, the country's population comprised 3.7 million persons, which is 15.3% less than the same period in 2006). (42). Unfortunately, over the years, the reduction in population size was conditioned by acute economic and political processes and unemployment.

Initially, post-Soviet Georgia was within the Commonwealth of Independent States (CIS), and later in the light of the significant political controversies, it withdrew from the CIS and took a course towards integration into the European Union. This path was taken by the Baltic former Soviet Republics (Estonia, Latvia, Lithuania) after regaining their independence and, through these transformations, they achieved substantial progress – they were able to successfully join the European Union. (Silagadze, 1996, 2001, 2006; Silagadze, Gelashvili, 2009; Silagadze, Tokmazishvili, Atanelishvili, 2014);

In other post-Soviet countries, the building of a market economy was somewhat similar. (Silagadze, 2008, Basilia, Silagadze, Chikvaidze, 2001). Under these conditions, the exporter countries, which are rich in fuel and energy resources, advanced more significantly. In 2014, compared to 1990, GDP increased in Turkmenistan 14.4 times, in Azerbaijan - 8.5 times, in Kazakhstan - 7.8 times, in Russia - 3.6 times. The export of fuel and energy products played a big role in rapid economic growth of these countries (Silagadze, Tvalchrelidze, Zubiashvili, Atanelishvili, 2016; Silagadze, Zubiashvili, Atanelishvili, 2016; 45.). Innovative reforms in other sectors of their economies are going at a slow pace. As a result, in these countries, problems become acute at times. In particular, recently, the sharp decline in oil prices exposed economic problems of the countries rich in fuel and energy products, especially Russia. The certain stability of prices on natural gas retarded the deepening of such processes. (Silagadze, 2014; Silagadze, Zubiashvili, 2015; Силагадзе, 1991,2013; Tvalchrelidze, Silagadze, 2013).

The post-Soviet countries of Moldova, Georgia, and Ukraine, which are new associate member countries of the European Union (Silagadze, 2013-2014; Silagadze, Atanelishvili, 2010, 2014), were faced with difficult problems in the conditions of the violation of territorial integrity and complex economic development, such as low macroeconomic indicators and devaluation of national currency. In Ukraine, the volume of GDP and GDP per capita in 2014, compared to the previous year, decreased by 28% and 23% respectively. Moldova is also characterized by a difficult economic development. (Table 1 and 2) (Silagadze, Atanelishvili, 2010). According to the preliminary calculations, these countries in the medium term (until 2020) will not reach the economic parameters of integration, which are established for the EU Member States.

Table 1. GDP in the post-Soviet countries in 1990 and the 2007-1914. (Billion USD.)

Years	Armenia	Azerbaijan	Belorussia	Estonia	Georgia	Kazakhstan	Kyrgyzstan	Latvia	Lithuania	Moldova	Russia	Tajikistan	Turkmenistan	Ukraine	Uzbekistan
1990	2.26	8.86	17.37	0.00	7.74	26.93	2.67	7.45	10.51	3.59	516.81	2.63	3.23	81.46	13.36
2007	9.21	33.05	45.28	21.99	10.17	104.85	3.80	28.77	39.10	4.40	1299.71	3.72	12.66	142.72	22.31
2008	11.66	48.85	60.76	23.78	12.80	133.44	5.14	33.67	47.25	6.05	1660.85	5.16	19.27	179.99	27.92
2009	8.65	44.29	49.21	19.12	10.77	115.31	4.69	25.88	36.85	5.44	1222.65	4.98	20.21	117.23	32.82
2010	9.37	52.91	55.21	18.85	11.64	148.05	4.79	24.01	36.31	5.81	1487.52	5.64	22.15	136.42	39.33
2011	10.14	65.95	59.74	23.17	14.44	188.05	6.20	28.39	43.51	7.02	1904.79	6.52	29.23	163.16	43.33
2012	10.62	68.73	63.62	23.14	15.85	203.52	6.61	28.03	42.85	7.29	2016.11	7.63	35.16	175.78	51.18
2013	11.12	73.56	73.10	25.25	16.14	231.88	7.34	30.24	46.41	7.99	2079.03	8.51	41.01	183.31	56.80
2014	11.65	75.20	76.14	26.49	16.53	217.88	7.41	31.29	48.35	7.96	1860.60	9.24	47.93	131.81	62.65

 $Computed: \underline{http://data.worldbank.org/indicator/NY.GDP.MKTP.CD} \\ 25.04.2016.$

Table 2. GDP per capita in 1990 and 2007-2014. (USD)

Years	Armenia	Azerbaijan	Belorussia	Estonia	Georgia	Kazakhstan	Kyrgyzstan	Latvia	Lithuania	Moldova	Russia	Tajikistan	Turkmenistan	Ukraine	Uzbekistan
1990	637	1237	1705		1611	1647	609	2796	2841	972	3485	496	881	1570	
2007	2995	3851	4667	16393	2318	6771	722	12638	11584	1231	9146	563	2606	3069	830
2008	3787	5575	6328	17739	2920	8514	966	14858	14071	1696	11700	771	3918	3891	1023
2009	2803	4950	5176	14264	2441	7165	871	11476	11034	1526	8616	734	4059	2545	1182
2010	3031	5843	5818	14062	2614	9070	880	10723	11046	1632	10481	820	4393	2974	1377
2011	3417	7190	6306	17454	3220	11358	11124	13781	14367	1971	13324	841	5725	5570	1546
2012	3566	7394	6722	17491	3529	12121	1178	13775	14343	2047	14079	962	6798	3856	1182
2013	3717	7812	7722	19156	3597	13612	1283	15026	15692	2244	14487	1049	7827	4030	1377
2014	3874	7884	8040	29162	3670	12602	1269	15719	16507	2239	12736	1114	9032	3082	1546

Computed: http://data.worldbank.org/indicator/NY.GDP.PCAP.CD 25.04.2016.

Overall, the total volume of the post-Soviet countries' economies increased. The countries of one group have already become full members of the EU. The volume of the economies of the second group of countries, especially of those rich in fuel and energy resources, increased significantly, but the increase in fuel prices also sharply limited the volume of their economies and they were faced with the urgent tasks of carrying out economic modernization. The countries of the third group became associate members of the EU and face great challenges.

III. GEORGIA'S MACROECONOMIC INDICATORS

The economic reforms, carried out at a rapid pace in Georgia at the first stage of the restoration of its independence, especially since the mid-1990s, produced positive results and created the institutional fundamentals of a new economic system. Economic growth stalled in the late 1990s. The second wave of reforms, which started after the "Rose Revolution" in 2003, was reflected in market liberalization, tightening the administrative methods, reduction in the number of taxes, and simplification of business start-up procedures. Unfortunately, this stage of the reforms was accompanied by many facts of violent infringement on private property from the side government and also rapidly increased foreign debts. (Tvalchrelidze, Silagadze, A., Keshelashvili, Gegia, 2011; 41.).

The GDP's growth rate in Georgia was relatively high in 2010-2012 compared to the following years, but the opposite picture was observed in the total volume of GDP and the GDP per capita (Table 3).

Table 3. Gross Domestic Product (GDP), 2014-2015.

	2010	2011	2012	2013	2014	2015*
GDP's real growth, percentage change	6.2	7.2	6.4	3.4	4.6	2.8
GDP per capita (in current prices), USD	2623.0	3230.7	3523.4	3599.6	3676.2	3743.1
GDP in current prices, mln. USD	11636.5	14438.5	15846.8	16139.9	16507.8	13959.9

^{*} Preliminary data.

http://geostat.ge/?action=page&p_id=118&lang=geo_ 29.04.2016.

The share of trade in the GDP's sectoral structure is the highest one. In this light, it seems that the total share of real sector is not presented modestly (33.7%), but the point is that the large part of the demand for products of this sector is satisfied by imports (Figure 1).

Figure 1. GDP's sectoral structure in 2015 * (%)

*Preliminary data

- 1. Trade
- 2. Industry
- 3. Transport and Communication
- 4. Government administration
- 5. Agriculture, Fishing
- 6. Construction
- 7. Real estate operations, lease and consumer services
- 8. Health care and social assistance
- 9. The rest of the sectors

http://geostat.ge/?action=page&p_id=118&lang=geo 29.04.2016.

Unfortunately, in recent years, Georgia has paid less attention to the development of agriculture, and the focus was shifted to the import of its products, while there are unique opportunities for the development of this field in the country. It is not incidental that the volume of agricultural production decreased drastically in 2009-2010, and its share in the Gross Domestic Product dropped to 8.4% at a time when, according to the official statistics, about half of the employment is presented in this sector. (Figure 2). (Silagadze, 2011; Silagadze, Atanelishvili, 2011; Silagadze, 2009, 2011, 2013; Silagadze, Atanelishvili, 2010; Kharitonashvili, 1997; Kharaishvili, Erkomaishvili, Chavleishvili, 2015).

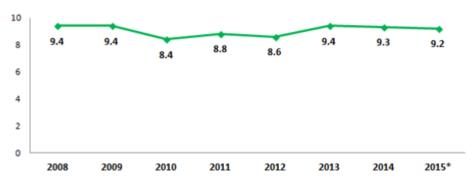


Figure 2. The share of agriculture in GDP (%)

In previous years, one of the main sources of economic growth in Georgia was state investment (Figure 3), mostly to infrastructure projects. Very little investment was made in the real sector of economy, which has led to

^{*} Preliminary data.

negative consequences. The situation improved in the last two years as a result of the investment made in the agricultural sector. (Figure 3).

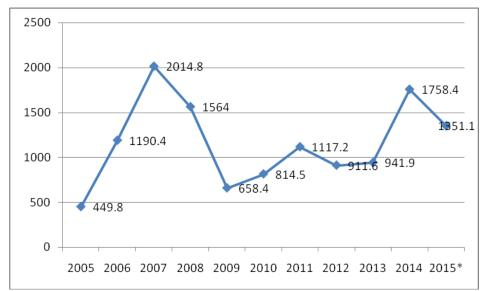


Figure 3. Foreign Direct Investment (FDI), million USD

* Preliminary data

Currently, with the goal of sustainability of the external position, the country's government takes into account the support for long-term capital inflows, such as foreign direct investment (FDI) (40). The government's proposal for tax exemption from the profit made on refinanced funds in production will encourage the investment process.

Currently, Georgia's largest investor countries are Azerbaijan, the Netherlands, Turkey, United Kingdom, and China. (Figure 4). Most of the foreign direct investments were made in the following sectors: transport and communications, financial sector, construction, manufacturing industry and others. (Figure 5).

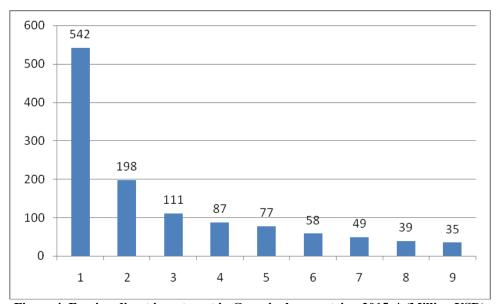


Figure 4. Foreign direct investment in Georgia, by countries, 2015. * (Million USD)

- 1. Azerbaijan
- 2. United Kingdom
- 3. Netherlands
- 4. Luxembourg
- 5. Turkey
- 6. China

^{*} Preliminary data

- 7. Russia
- 8. International organizations
- 9. US

http://geostat.ge/index.php?action=page&p_id=139&lang=geo 29.04.2016.

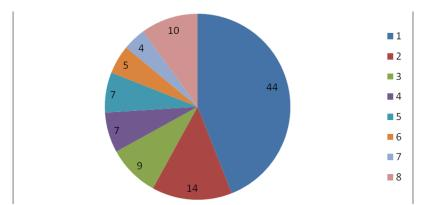


Figure 5. Foreign direct investments in Georgia by the sectors of economy, 2015.* (%)

- * Preliminary data
 - 1. Transport and Communications
 - 2. Financial Sector
 - 3. Construction
 - 4. Manufacturing industry
 - 5. Power engineering
 - 6. Health care
 - 7. Hotels and restaurants
 - 8. The rest of the sectors

FDI plays an important role in GDP. (Figure 6). However, the growth of the total volume of FDI was not accompanied by the corresponding increase in the total number of employed. This is a Georgian "phenomenon" caused by the shortage of investment in the real sector. In the business sector (2011-2013), employment increased. (Figure 7).

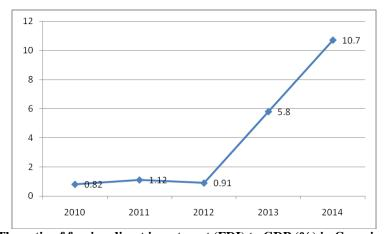


Figure 6. The ratio of foreign direct investment (FDI) to GDP (%) in Georgia, 2010-2014

 $Computed: \underline{http://data.worldbank.org/indicator/NY.GDP.MKTP.CD} ; \\ \underline{http://geostat.ge/?action=page\&p_id=139\&lang=geo} ; \\$

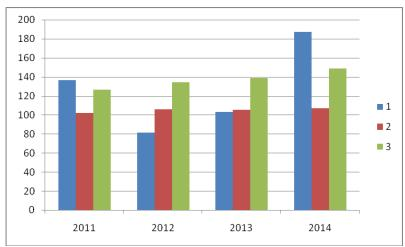
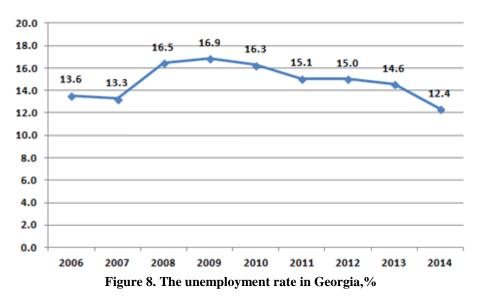


Figure 7. Foreign direct investment (FDI) and employment in Georgia, 2010-2014. (2010 = 100%)

- 1. FDI
- 2. The total number of employees
- 3. The number of employees in the business sector

Computed: http://geostat.ge/?action=page&p_id=211&lang=geo 15.02.2016.

FDI did not encourage innovations for long term growth that would become preconditions for the growth of export, diversification and creation of new jobs. Only 20% of officially registered subjects are operational. According to the official date, the highest unemployment rate (16.9%) was in 2009. In following years, this rate dropped to 12.4% in 2014. (Figure 8).



http://geostat.ge/?action=page&p_id=145&lang=geo_02.04.2016.

The economic policy, which was carried out in previous years, did not provide the country export competitiveness. The scale of export diversification was insufficient; the growth of import volume significantly outpaced the growth in exports, which led to the increase of a negative balance of foreign trade, a macroeconomic risk for the country. (Figure 9).

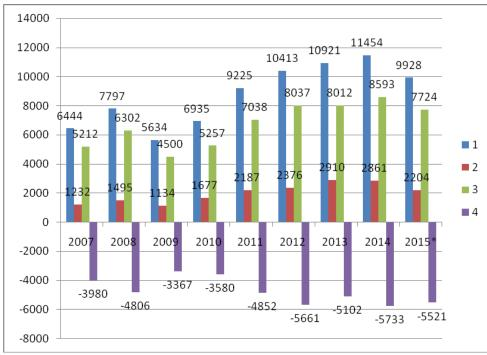


Figure 9. Georgia's foreign trade, 2007-2015, mln USD.

- 1. The foreign trade turnover
- 2. The registered exports (FOB)
- 3. The registered imports of goods (CIF)
- 4. Foreign Trade Balance

IV. THE MAIN EUROPEAN ECONOMIC INDICATORS AND THE POTENTIAL OPPORTUNITIES

According to the "Copenhagen criteria," established by the European Council in 1993, candidate countries for EU membership must be a competitive market economy, and they must recognize the common rules and standards, including political, economic and monetary relations.

It can be said directly that it will take quite a long time to build a competitive market of the European level, and in Georgia it cannot happen in the medium term. Georgia recognizes the common standards of the EU. Legitimization of those standards is one thing, but another is the achievement of the quality standards for locally produced products, which are difficult to carry out and require a long term approach.

Further calculations show that in the medium term Georgia will not be able "to fulfill the Maastricht convergence criteria," namely, per capita GDP must be about 10-12 thousand US dollars, and the unemployment rate must be maintained in the vicinity of 6-10%.

V. CONCLUSION

One group of post-Soviet countries have already become full members of the EU. The volume of the economies of the second group, especially of those rich in fuel and energy resources, increased significantly, but the increase in fuel prices also sharply limited the volume of their economies, and they were faced with the urgent tasks of carrying out economic modernization. The countries in the third group have recently become associate members of the EU, and they face the most difficult challenges.

The building of a competitive market of the European level will take quite a long time, and it cannot happen in Georgia in the medium term. Although Georgia recognizes the European Union's common standards, their implementation will not be possible in the medium term. In the same period of time, the main products produced in Georgia cannot be equally competitive with the European ones. Finally, with the current pace of development, in the medium term Georgia will not achieve per capita GDP in the vicinity of 10-12 thousand US dollars and will not maintain the unemployment rate within 6-10%.

^{*} Preliminary data

VI. REFERENCES

- Atanelishvili, T. (2013). Historical Foundations of Post-Soviet Georgian Banking System-Actual Problems of economies of Post-Communist Countries at current stage. TSU, Paata Gugushvili Institute of Economics. Tbilisi, pp.222-223.
- 2. Atanelishvili, T. (2006). Economical Reforms in the Georgian Democratic Republic(1918-1921). Tbilisi University publishing., Tbilisi.
- 3. Basilia, T., Silagadze, A., T Chikvaidze, T. (2001). Post-Socialistic Transformation: Georgian Economy at the Threshold of the XXI Century. "Aradani", Tbilisi.
- 4. SILAĞADZE, A., TVALCHRELIDZE, A., ZUBIASHVILI, T., ATANELISHVILI, T. (2016). ASPECTS OF CHINA'S economic Development. J. Ecoforum. Vol. 5. №1, 2016, pp. 47-64.
- 5. SILAGADZE, Å., ZUBIASHVILI, T., ATANELISHVILI, T. (2016). THE USE OF DRINKING WATER IN THE CONDITIONS OF MAINTAINING ECOLOGICAL BALANCE. J. ECOFORUM. Vol. 5. №1, 2016, pp. 66-69.
- Silagadze, A., Zubiashvili, T. (2015). Parameters of the European Union and the Post-Soviet Georgia's Economy. Refereed International Journal of Business and Management Studies (IJBMS), pp. 441-448.
- 7. Silagadze, A. (2014). Integration Economic Indicators of the EU and Some Issues of Development of Post-Soviet Countries New Associate Members of the EU. Moldavian Journal of International Law and International Relations. Issue 3, Volume 33, pp. 78-83
- 8. Silagadze, A., Atanelishvili, T. (2014). The main economic indicators of the EU and Georgia "Topical problems of the development of economy and economic science." Collection of scholarly works of Paata Gugushvili Institute of Economics TSU, pp.50-52.
- 9. Silagadze, A., Tokmazishvili, M., Atanelishvili, T. (2014). Post-communist Economic Development: Obstacles and Prospects (A Georgian Case Study). J. The Caucasus&Globalization. Vol. 7, Issue 3-4, pp. 72-81. CA&CC Press, Sweden. 2013. pp. 80-90.
- 10. Silagadze, A. (2013). Priorities for the Economy of Post-communist Georgia in the Context of the World Financial Crisis. J. Problems of Economic Transition (USA). Issue: Volume 56, Number 8 / December. 2013, pp. 3-16.
- 11. Silagadze, A. (2013). Post-Soviet Economy: Aspects of the Georgian economy.
- 12. http://georgiamonitor.org/upload/medialibrary/dbd/dbd913e338d8e77bc832bebe67ae8e18.pdf
- 13. Silagadze, A. (2013). Some of the external aspects of the Georgian economy in modern times. Moldavian Journal of International Law and International Relations. No. 4 (30), pp. 143-149.
- Silagadze, A. (2012). Simplification of business registration and reality in Georgia "National Economy and Globalization". TSU Paata Gugushvili Economic Institute. Vol. 2, Tbilisi, pp. 154-155.
- 15. Silagadze, A. (2012). Priority to the Use of Resources journal. "Science and Life". 1 (5), Tbilisi, pp. 17–23.
- Silagadze, A. (2011). Economic perspectives in Post-soviet Georgia "Actual economic problems under Globalization". Collection of scholarly works of Paata Gugushvili Institute of Economics TSU. Tbilisi, pp. 89–91.
- 17. Silagadze, A. (2011). Development of Agriculture of Georgia The World Economic Crisis and Georgia", journal. "Social Economy", № 1, pp. 69–71.
- Silagadze, A., Atanelishvili, T. (2011). The Potential of the Agrarian Sector of Georgia Priorities of the Sustainable Development of Agriculture. Tbilisi, TSU, pp. 418–419.
- 19. Silagadze, A., Atanelishvili, T. (2010). Aspects of economic doctrines in Georgia. Peninsula University of Technology, Business and Informatics. San Francisco (USA).
- 20. Silagadze, A.(2010). Economic Doctrines. <u>Georgian National Academy of Sciences</u>, "Innovation", Tbilisi. Approx. 611 p. (C./A.: Atanelishvili, T., Silagadze, N.).
- Silagadse, A. (2010). Current financial and monetary trends in Georgia. The Caucasus& Globalization. Volume 2, Issue 4, pp. 51–64. CA&CC Press, Sweden.
- Silagadze, A. (2010). Economic Thought in Federal Georgia. The Caucasus& Globalization. Volume 4, Issue 3-4, pp. 57–66. CA&CC Press, Sweden.
- 23. Silagadze, A., Atanelishvili, T. (2010). Modern state finances of Georgia. International Academy of Sciences, Education, Industry and Arts. San Francisco (USA).
- 24. Silagadze, A., Gelashvili, S. (2009). Gegenwärtige Finanz-und Monetäre Aspekte in Georgien (2009). Universität Potsdam. No. G-10.
- 25. Silagadse, A., Tokmazishvili, M. (2009). Challenges of the Post-Communist Financial-Currency Policy]. Nova publisher. New-York.
- 26. Silagadze, A. (2008). Origin of Liberal Economic Doctrines. "Innovation", Tbilisi, 95 p.
- 27. Silagadze, A., Tokmazishvili ,M. (2008). Aspects of the development of the banking system in Georgia . "Works". Vol. VI. Academy of Economic Studies of Georgia. Tbilisi, Publisher "Siaxle", pp. 143–156.
- 28. Silagadze, A. (2006). Sources of Economic Doctrines. Publication of Tbilisi University, Tbilisi.
- 29. Silagadze, A. (2001). History of Economic Thought. Publication of Tbilisi University, Tbilisi, 610 p.
- 30. Silagadze, A., Beridze, T. (1996). Note on Pravatization in Georgia //The International Politics of EurAsia. Volume 8. Economic Transition in Russia and the New States of EurAsia. Editor: Bartolomiej Kaminski- University of Maryland (USA) M.E. Sharpe. Armonk, New York, London, England. Printed in USA. pp. 354–356.
- 31. Silagadze, A. (1996). Some Aspects of the History of Economic Thought. Tb., 163 p.
- 32. Silagadze, Nodari. (2011). Stages of Development of Banking Sistem in Georgia "Actual Economic Problems under Globalization". Proceedings of Materials of International Scientific-Practical Conference Dedicated to the Foundation of Paata Gugushvili Institute of Economics. Tbilisi, pp. 262-264.
- 33. Tvalchrelidze, A., Silagadze, A.(2013). The Macroeconomic Model for Oil Exporter Countries. J. Central Asia and the Caucasus. CA&CC Press, Vol.16. Issue 4. Sweden, 2013, pp. 118–144.
- 34. Tvalchrelidze, A., Silagadze, A., Keshelashvili, G., Gegia, D. (2011). Georgia's Social Economic Development Program. (2011). "Nekeri", Tbilisi.
- 35. Kharitonashvili, J. (1997). Retrospective of Economic Doctrines and Modern Problems. Book 1. Tbilisi.
- 36. Kharaishvili, E., Erkomaishvili, G., Chavleishvili, M. (2015). Problems Faced by the Agricultural Sector and Agribusiness Development Strategy in Georgia. World Academy of Science, Engineering and Technology, International Journal of Social, Behavioral, Educational, Economic, Business and Industrial Engineering. Vol.9. Issue 11, pp.3438-3442.
- 37. Силагадзе, А. (2013). Постсоветская экономика: аспекты экономики Грузии.
- 38. http://www.georgiamonitor.org/news/254/1287/
- Силагадзе, А.(2011). Экономическое учение Ильи Чавчавадзе и современность- «Актуальные проблемы историко-экономических учений". Москва, «ВЗФЭИ», сс.71 -77.
- 40. Силагадзе, А., Атанелишвили, Т. (2010). Некоторые вопросы экономических доктрин в Грузии. Москва.
- Силагадзе, А. (2009). Аспекты экономических доктрин в феодальной Грузии Историко-экономическая наука в прошлом и настоящем. Москва.

ECOFORUM

[Volume 6, Issue 1(10), 2017]

- 42. Силагадзе, А. (1991). Концепция "социального государства" в работах эападногерманских неоконсерваторов и либералов -Эволюция теории и практики «государства благосостояния» в 80-е годы. М., ИНИОН, сс. 141-160. Georgia's Socio-economic Development Strategy. Georgia 2020, Georgia's Government. http://static.mrdi.gov.ge/55101c4b0cf24147438b1700.pdf 05.05. 2016.
- 43.
- 44.
- 45. http://geostat.ge
- 46. www.nbg.gov.ge
 47. http://ec.europa.eu/eurostat/data/database
- http://data.worldbank.org/indicator 48.
- 49. http://www.historiasiglo20.org/europe/maastricht.htm
 50. http://ec.europa.eu/enlargement/policy/conditions-membership/index_en.htm