[Volume 8, Issue 2(19), 2019]

# ANALYZING BUSINESS PERFORMANCE OF SMALL AND MEDIUM ENTERPRISES (SMEs) BASED ON HUMAN CAPITAL, SOCIAL CAPITAL AND COMPETITIVE ADVANTAGE

Inneke QAMARIAH Universitas Sumatera Utara, Medan, North Sumatera, Indonesia Yasmin Chairunisa MUCHTAR Universitas Sumatera Utara, Medan, North Sumatera, Indonesia

## Abstract

Small and Medium Enterprises (SMEs) play an essential part in the development of national economy. It also considered as the main source of employment, poverty reduction, improvement in lifestyle and empowerment of low-income groups. In Indonesia SME also has important role, SME acts as the driving force of economic growth and development. Nevertheless, there are various issues to be addressed for SMEs to improve its performance and competitiveness in the hyper dynamic global business. To encounter the rapid changing, SME should possess the intellectual capital as its strategy management to create continuous competitiveness. The aim of this research is to analyze the effect Human Capital (HC) and Social Capital (SC) on Competitive Advantage, and the role of Competitive Advantage (CA) as the mediator of the relationship between Human Capital (HC) and Social Capital (SC) on Business Performance (BP). The result shows only Human Capital significantly affects the Competitive Advantage of SMEs, while Social Capital does not affect the Business Advantage of SMEs. Next, both Social Capital and Competitive Advantage significantly affect the Business Advantage of SMEs, meanwhile human capital does not affect the Business Advantage of SMEs. Moreover, competitive advantage does not mediate the relationship between human capital and social capital and social capital to business performance.

Keywords: Human capital, social capital, competitive advantage, business performance SME.

**JEL Codes:** J21, J24, M54, M55.

# I. INTRODUCTION

In the 20th century, the industrial economy have transformed to a knowledge-based economy, along with the nature of assets. In a knowledge-based economy, knowledge is regarded as the critical asset for the success of an organization. In knowledge-based economy intellectual capital is considered as the backbone. Stewart (1997) reveals that intellectual capital is the intellectual material that is compiled, apprehended, and utilized to produce capital by generating a higher-valued asset. Small and Medium Enterprises (SMEs) play an essential part in the development of national economy. It also considered as the main source of employment, poverty reduction, improvement in lifestyle and empowerment of low-income groups. In Indonesia SME also has important role, SME acts as the driving force of economic growth and development. According to Statistics Indonesia (Biro Pusat Statistik/BPS), SME's contribution in Indonesian Gross Domestic Product (GDP) and employment has increased from 57.84% to 60.34% and from 96.99% to 97.22%, respectively, in the last five years. Nevertheless, there are various issues to be addressed for SMEs to improve its performance and competitiveness in the hyper dynamic global business. To encounter the rapid changing, SME should possess the intellectual capital as its strategy management to create continuous competitiveness. Research on intellectual capital has been widely developed by several earlier researchers in developing countries such as Indonesia, Malaysia and Pakistan (Khalique and Isa, 2014; Supeno et al., 2015; Khalique, 2013). However, there are still very few of research conducted in Indonesia specifically investigating the component of intellectual capital which is human capital and social capital on SME. Bontis (1998) agreed that one of the components of intellectual capital is human capital and Bueno et al. (2004) added social capital as a part of intellectual capital components as well. Thus, researchers are interested to explore this topic in order to be able to contribute to the development of SMEs in Indonesia. Human capital is on many occasions cited as an intangible resource that is closely tied to knowhow and contributes to competitive advantage (Ismail et al., 2013). Carmeli and Tishler (2008) demonstrated the human capital as one of the six intangible factors extenuating the competitive advantage in 99 local Israeli firms. Human capital is regarded greater than before due to its contribution in wealth success and its being a prime source of competitive advantage (Memon et al., 2009). The study of Hasoni (2016) examined the impact of the dimensions of intellectual capital (human capital, structural capital, and relational capital) on competitive advantage at general company for mechanistic industry. The results showed that there is

## [Volume 8, Issue 2(19), 2019]

statistically significant effect for intellectual capital on competitive advantage. Social capital, supported by the business network, can be changed into other forms of capital and impact business performance (Adler and Kwon, 2002). As proposed by Uzzi and Gillespie (2002), McFadyen and Cannella Jr. (2004), and Smith, Collins and Clark (2005), the structural dimension of social capital is related to the organizational performance. Many authors advocate that investments in social capital are believed to improve the performance of entrepreneurial (Blanchflower and Oswald, 1998; Brüderl and Preisendörfer, 1998; Cooper, Gimeno-Gascon and Woo, 1994; Pennings, Lee and Van Witteloostuijn, 1998; Van Praag and Cramer, 2001; Van Praag, 2002).

### II. LITERATURE REVIEW

### Human Capital

Human capital can be explained as the knowledge, skills, and abilities of employees (Edvinsson and Malone, 1997; Bhartesh and Bandyopadhyay, 2005). It can be viewed as a group of values, attitudes, and aptitude of employees that lead in competitive advantage and value creation for the organization (Jardon and Martos, 2009). In other words, know-how, experience, and talent are the components of human capital (St-Pierre and Audet, 2011). The significance of human capital cannot be accentuate more, since it has been proven as the most important aspect of intellectual capital (Boekestein, 2006; Choudhury, 2010; Cohen and Kaimenakis, 2007; Durst, 2008; Jardon and Martos, 2009), whereby the financial merit of human capital does not need to be proved anymore (Stewart, 1998).

### Social Capital

Corporate responsibility toward fairness, transparency, honesty and ethics are the bases of social capital (Bueno et al., 2004; De Castro and Sáez, 2008; Lesser and Prusak, 1999; McElroy, 2002; Nahapiet and Ghoshal, 1998; Subramaniam and Youndt, 2005). Three perspectives of social capital are social capital as concurrent standards and networks (Coleman, 1988; Putnam, 2000), social capital as standards (Fukuyama, 1997) and social capital as networks (Bourdieu, 1986; Dasgupta, 2005; Lin, 2001). M. Paldam claims that there are three basic concepts for describing social capital. The first refers to trust, the second to cooperation and, added by M. Bugdol (2010), the third to social networks.

Competitive Advantage

Bharadwaj et al. (1993) describes that competitive advantage is the demonstration of strategic implementation by utilizing abundant kinds of resources owned by organization. Distinctive skill and assets are regarded as the source of competitive advantage. Competitive advantage does not depend on natural resources, technology or economic scale, but more to greater value, exceptional, incomparable (Bharadwaj et al, 1993). Competitive advantage classified into three categories are product differentiation, market forecasting and market responsiveness (customers and competitors) by Ramaswarni et al. in Mahmood and Hanafi (2013). Furthermore, Porter (1990) illustrated competitive advantage is the center of marketing works in order to face the challenges.

### **Business Performance**

Business performance is a company's potential to adapt to the business environment, along with changes in the market environment that consist of customers, competitors and other power forces that can change the way business works (Rekarti and Doktoralina, 2017). Therefore, a right management, better marketing strategy, and a good financial planning are necessary for a good business performance (Halim et al.,2011). Sanchez & Marin (2005) appraises the performance of small and medium enterprises (SME's) with referral to three aspects, such as profitability, productivity, and market. Profitability aspect views business performance from the perspective of financial aims accomplishment as devised by the company. Productivity is based on company achievement in its business activities to meet customer wants and needs, as well as employee's productivity. Market aspects, such as, achievement of product sales, market position and market share, is the base of business performance.

The Relationship between Human Capital, Social Capital, Competitive Advantage on Business Performance of SMEs

The study by Muda and Rahman (2015) found that human capital directly and indirectly affects the performance. Human capital has been exhibited to be central in SMEs' internationalization and performance (Yeoh, 2004). Human capital is often referred as an intangible resource that is closely tied to savvy and pays a part in firm performance (Ismail et al., 2013). The study of Pratono et al. (2016) showed that there is significant statistical impact for social capital on competitive advantage. Odeh (2014) aimed to identify the role of social capital in achieving competitive advantage at private banks in Iraq. The study presented that there is statistical significance relevance between social capital dimensions and competitive advantage. The study of Xiang (2009) intended to measure and analyze the impact of social capital, dynamic capabilities, and innovation on competitive advantage in Chinese real estate industry. The results registered that there is a positive correlation between sustainable competitive advantage with social capital, dynamic capabilities, and innovation. On the previous research there were a elaborate relationship between business performance and competitive advantage (Morgan et al in Majeed, 2011). Competitive advantage will differentiate an organization from its contender,

## [Volume 8, Issue 2(19), 2019]

which will lead to an improved performance achievement. Che rose et al. (2009) study exhibits there is a positive relationship between competitive advantage and business performance. The hypotheses of this research are:

H1: Human Capital (HC) and Social Capital (SC) have effect on Competitive Advantage

H2: Human Capital (HC), Social Capital (SC), and Business Performance (BP) have effect on Business Performance (BP).

H3:Competitive Advantage (CA) mediates the relationship between Human Capital (HC) and Social Capital (SC) on Business Performance (BP).

## III. METHODOLOGY OF RESEARCH

Population and Sample

The population in this study is 60 Micro and Small Medium Enterprises (MSME) in culinary business, with minimum 2 years period of business in Medan city surrounding Universitas Sumatera Utara. In this study, all members of the population become the sample for the study. Therefore, the samples for this research are 60 business owner engaged in various business fields. All construct is measured using five-point Likert scales ranging from 1=strongly disagree to 5=strongly agree (Junita et al., 2018 & Yahya et al. 2018). Human capital consists of 3 dimensions, namely competencies [6 items], attitude [5 items], and intellectual agility [6 items]. Social capital consists of 4 dimensions, namely corporate responsibility toward fairness [3 items], transparency [3 items], honesty [2 items], and ethics [3 items]. Competitive advantage consists of 3 dimensions, namely product differentiation [4 items], market forecasting [4 items], and market responsiveness [4 items]. Business performance consists of 3 dimensions, namely productivity [4 items], profitability [4 items], and market [4 items].

Path Analysis

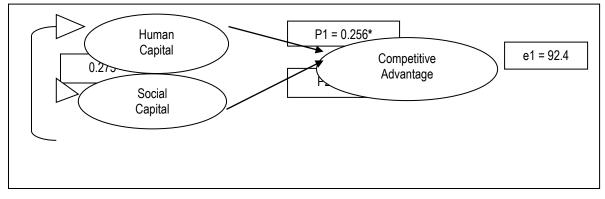
Path analysis is an extension of the multiple regression analysis that is used to estimate the causal relationship between variable predetermined by the theory. The influence of the mediating variables can be detected directly by viewing the model as follows:

 $\begin{array}{l} Y=\!\alpha 1+cx....1\;Y=\!\alpha 2+cx....1\\ Y=\!\alpha 3+c'X\!+\!bM....1\\ Sobel Test \end{array}$ 

The mediation hypothesis testing can be done with a procedure developed by Sobel (1982) known as Sobel Test. This test requires the assumption of large sample size and the mediation coefficient of normal distribution.

# **IV. RESULT**

Hypothesis 1 Path Analysis H1: Human Capital (HC) and Social Capital (SC) have effect on Competitive Advantage Hypothesis is tested by using Path Analysis. The first equation,  $BP = \alpha + p1HC + p2SC + e1$ 



\*: Significant α 95%

Figure 1. Path Analysis

# 2.1.1. Coefficient Determination

Table 1: Coefficient				
Model	R	R Square	Adjusted R Square	Std. Error of the Estimate
1	,275ª	,076	,043	4,771

[Volume 8, Issue 2(19), 2019]

Model	R	R Square	Adjusted R Square	Std. Error of the Estimate
1	,275ª	,076	,043	4,771
a Prodictory (Constant) SocialConitalX2 HumanConitalX1				

 a. Predictors: (Constant), SocialCapitalX2, HumanCapitalX1 Source: Processed Data, (2018)

As shown in Table 1, the R-Square of the Model is 0.076, implying that the Human Capital and Social Capital contributed 7.6% in explaining the Business Performance, while the rest of 92.4% were explained by other variables which are not discussed in this research.

## 2.1.2.F test

	Table 2. ANOVA					
	Model	Sum of Squares	df	Mean Square	F	Sig.
1	Regression	106,083	2	53,041	2,330	,106ª
1	Residual	1297,317	57	22,760		
	Total	1403,400	59			

a. Predictors: (Constant), SocialCapitalX2, HumanCapitalX1

b. Dependent Variable: Competitive AdvantageZ

Source: Processed Data, (2018)

According to Table 2, the significant value is 0.106 > 0.005. It means that Human Capital and Social Capital simultaneously do not have significant effect on Business Performance of SMEs.

## 2.1.3. T-test

	Table 3. Coefficient					
	Model	Unstandardized Coefficients		Standardized Coefficients		
		В	Std. Error	Beta	t	Sig.
1	(Constant)	54,411	4,988	-	10,907	,000
	HumanCapitalX1	,256	,130	,250	1,960	,055
	SocialCapitalX2	,127	,148	,110	,860	,394

a. Dependent Variable: CompetitiveAdvantageZ

Source: Processed Data, (2018)

Based on Table 3, the equation of substructure 1:

CA = 54.411 + 0.256 HC + 0.127 SC + 92.4 e1

Table 3 also demonstrates the significant value of Human Capital is 0.055 < 0.05. It means the Human Capital partially affected the Competitive Advantage of SMEs. While the significant value of Social Capital is 0.394 > 0.05. It means that Social Capital partially did not affect the Competitive Advantage of SMEs.

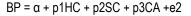
Hypothesis 2

Path Analysis

H2: Human Capital (HC), Social Capital (SC), and Business Performance (BP) have effect on Business Performance (BP).

Hypothesis is tested by using Path Analysis,

The second equation:



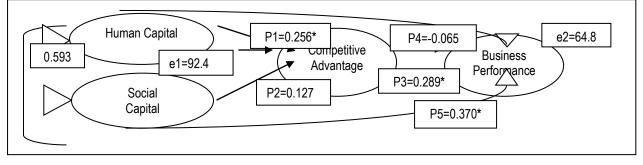


Figure 2. Substructure 2

[Volume 8, Issue 2(19), 2019]

## 2.1.4. Coefficient Determination

Table 4. Coefficient						
Model	R	R Square	Adjusted R Square	Std. Error of the Estimate		
1	,593ª	,352	,317	3,188		
a. Predicto	a. Predictors: (Constant), CompetitiveAdvantageZ, SocialCapitalX2,					
HumanCapitalX1						
Source: Processed Data, (2018)						

From Table 4, it can be seen the R-Square of the Model is 0.352, implying that the Human Capital, Social Capital and Competitive Advantage contributed to 35.2% in explaining the Business Performance, while the rest of 64.8% were explained by other variables which are not discussed in this research. **2.1.5. F test** 

Table 5. ANOVA							
	Model Sum of Squares df Mean Square F Sig.						
1	Regression	308,895	3	102,965	10,133	,000ª	
	Residual	569,039	56	10,161			
	Total	877,933	59				

a. Predictors: (Constant), CompetitiveAdvantageZ, SocialCapitalX2, HumanCapitalX1

b. Dependent Variable: BusinessPerformanceY

Source: Processed Data, (2018)

According to Table 5, the significant value is 0.000 < 0.005. It means that Human Capital, Social Capital and Competitive Advantage simultaneously have significant effect on Business Performance of SMEs.

### 2.1.6. T-test

	Table 6. Coefficient					
	Model	Unstandardized Coefficients		Standardized Coefficients	t	Sig.
		В	Std. Error	Beta		•
1	(Constant)	,045	5,857		,008	,994
	HumanCapitalX1	,065	,090	,080,	,718	,476
	SocialCapitalX2	,370	,100	,403	3,717	,000
	CompetitiveAdvantageZ	,289	,089	,365	3,264	,002

a. Dependent Variable: BusinessPerformanceY

Source: Processed Data, (2018)

Based on Table 6, the equation of substructure 2:

BP = 0.045 + 0.065 HC + 0.37 SC + 0.289 CA + 0.649 e2

Table 6 also demonstrates the significant value of Human Capital is 0.476 > 0.05. It means the Human Capital partially did not affect the Business Performance of SMEs. While the significant value of Social Capital is 0.000 < 0.05. It means that Social Capital partially affected the Business Performance of SMEs. Moreover, the significant value of Competitive Advantage is 0.002 < 0.05. It means that Competitive Advantage partially affected the Business Performance of SMEs.

# 2.1.7. Total Effect

	Table 7. Total Effect				
1.	Total Effect Human Capital (HC) to Business Performance (BP)				
	Direct Effect HC to BP	= 0.065			
	Indirect Effect HC to CA to BP	= (0.256)(0.289) = <u>0.074 +</u>			
	Total Effect	= 0.139			
2.	Total Effect Social Capital (SC) to Business Perfe	ormance (BP)			
	Direct Effect SC to BP	= 0.370			
	Indirect Effect SC to CA to BP = $(0.127)(0.289) = 0.037 +$				
	Total Effect	= 0.407			
3.	3. Total Effect Competitive Advantage (CA) to Business Performance (BP) = 0.289				
Source: Processed Data, (2018)					

Table 7 illustrates that the total effect of human capital on business performance is 0.139 and total effect of social capital on business performance is 0,407. Consequently, the total effect of competitive advantage on

business performance is 0,289. It may indicate that social capital has the biggest effect on business performance among human capital and competitive advantage.

Hypothesis 3 Sobel Test

H3: Competitive Advantage (CA) mediates the relationship between Human Capital (HC) and Social Capital (SC) on Business Performance (BP).

Competitive Advantage Mediates The Relationship Between Human Capital On Business Performance Competitive advantage as the mediated variable of the relationship between human social on business performance of SMEs was tested by using Sobel test.

$$\begin{split} & \text{Sp2p3} = \sqrt{p3^2 \text{ Sp2}^2 + p2^2 \text{ Sp3}^{2+} \text{Sp2}^2 \text{Sp3}^2} \\ & = \sqrt{(0.289)^2 (0.13)^2 + (0.256)^2 (0.089)^2 + (0.13)^2 (0.089)^2} \\ & = \sqrt{(0.083) (0.169) + (0.065) (0.0079) + (0.0169) (0.0079)} \\ & = \sqrt{0.0014 + 0.00052 + 0.00013} \\ & = \sqrt{0.00205} \\ & = 0.045 \\ t = p2p3/\text{Sp2p3} \\ & = (0.256) (0.289)/0.045 \\ & = 0.074/0.045 \\ & = 1.64 \end{split}$$

According to the calculation above, the t value is  $1.64 < t_{table}$  (1.96) and it demonstrates that there is a no mediation effect. It shows that, competitive advantage did not mediate the relationship between human capital to business performance.

Competitive Advantage Mediates The Relationship Between Social Capital On Business Performance Competitive advantage as the mediated variable of the relationship between social capital on business performance of MEs was tested by using Sobel test.

$$\begin{split} & \text{Sp2p3} = \sqrt{p3^2 \text{ Sp2}^2 + p2^2 \text{ Sp3}^{2+} \text{Sp2}^2 \text{Sp3}^2} \\ &= \sqrt{(0.289)^2 (0.148)^2 + (0.127)^2 (0.089)^2 + (0.148)^2 (0.089)^2} \\ &= \sqrt{(0.08) (0.02) + (0.016) (0.0079) + (0.02) (0.0079)} \\ &= \sqrt{0.0016 + 0.00013 + 0.00016} \\ &= \sqrt{0.0019} \\ &= 0.043 \\ t &= p2p3/\text{Sp2p3} \\ &= (0.127) (0.289)/0.043 \\ &= 0.037/0.043 \\ &= 0.86 \\ \text{According to the calculation above, the t value is } 0.86 < t_{rable} \end{split}$$

According to the calculation above, the t value is  $0.86 < t_{table}$  (1.96) and it demonstrates that there is a no mediation effect. It shows that, competitive advantage did not mediate the relationship between social capital to business performance.

### V. DISCUSSION

The result of the test shows human capital has significant effect on competitive advantage of SMEs. This is in line with a study by Ismail et al., (2013) that human capital is on many occasions cited as an intangible resource that is closely tied to knowhow and contributes to competitive advantage. Another study by Carmeli ad Tishler (2008) demonstrated the human capital as one of the six intangible factors extenuating the competitive advantage. The study result indicates that the elements of human capital such as, competency, attitude, and intellectual agility can increase the achievement of organization in generating product differentiation, market forecasting, and responsiveness. Despite its limitations, culinary entrepreneurs are still able to utilize its competency, creativity, and passion in producing something unique and rare, for instance by developing a new kind of food which is in demand by the customers. Meanwhile, social capital does not have significant effect on competitive advantage of SMEs. It differs from a study by Pratono et al. (2016), where the result of the research showed that there is significant statistical impact for social capital on competitive advantage. Having social capital means the organization is able to create transparency, honesty, and the responsibility to maintain the business ethics and fairness toward the customer. In culinary business, these elements are very crucial in establishing customer's trust and loyalty, which provide competitive advantage compared to other competitors. In this case, customers do not seem to concern about transparency, honesty, and the responsibility to maintain the business ethics and fairness. The result shows both social capital and competitive advantage partially have significant effect on business performance. As proposed by Uzzi and Gillespie (2002), McFadyen and Cannella Jr. (2004), and Smith, Collins and Clark (2005), the structural dimension of social capital is related to the organizational performance. This shows that social capital can improve the organization's potential to be productive and profitable. Along with social capital, the competitive advantage of an organization can prompt productivity, profitability, and market share the organization has, as proposed by Che rose et al. (2009) that there is a positive relationship between competitive advantage and business performance. On contrary, human capital is not significantly affected the business performance of SMEs in culinary business. This is different with a study by Muda and Rahman (2015), that human capital directly and indirectly affects the performance. However, human capital, social capital, and competitive advantage, simultaneously have significant effect on Business Performance of SMEs. It means that to generate business performance on SME, human capital cannot stand on its own without social capital and competitive advantage. Another important finding is competitive advantage does not mediate the relationship between human capital and business performance. In addition to that, social capital does not affect the business performance. Therefore, in this study, business performance cannot be obtained from human capital directly or through competitive advantage. Finally, it is also discovered that competitive advantage does not mediate the relationship between the relationship between social capital and business performance. It expresses that business performance can be achieved from social capital without the role of competitive advantage.

### VI. REFERENCES

- 1. Adler, P.S. and Kwon, S.W. (2002). Social capital: prospects for a new concept, *Academy of Management Review*, Vol. 27, No. 1, pp.17–40.
- Bharadwaj, S.G, Varadarajan, P.R, and Pahy, J, (1993), Sustainable Competitive Advantage in Services Industries: A Conceptual Model and Research Propositions, *Journal of Marketing*, Vol.57 No.3, pp.83-100.
- 3. Bhartesh, K.R. and Bandyopadhyay, A.K. (2005). Intellectual capital: concept and its measurement, *Finance India*, Vol. 19 No. 4, pp. 1365-1374.
- 4. Blanchflower, D.G., and A. J. Oswald (1998). What makes an entrepreneur?. *Journal of Labor Economics*. Vol. 16 No.1. pp.26-60
- Boekestein, B. (2006). The relation between intellectual capital and intangible assets of pharmaceutical companies. *Journal of Intellectual Capital*, Vol.7 No. 2, pp. 241-253.
- 6. Brüderl, J. and P. Preisendörfer (1998). Network support and success of newly founded businesses. *Small Business Economics*. Vol.10 No.2. pp.213-225.
- Bueno, E., Salmador, M.P., Rodríguez, O. (2004). The role of social capital in today's economy, *Journal of Intellectual Capital*. Vol.5 No.4: pp.556–574.
- 8. Bugdol, M., (2010). Wymiary i problemy zarządzania organizacją opartą na zaufaniu (The Dimensions and Problems of Managing a Trustbased Organization), Wydawnictwo Uniwersytetu Jagiellońskiego, Kraków.
- 9. Carmeli, A., & Tishler, A. (2008). The relationship between organizational intangible elements and organizational performance. *Strategic Management Journal*, Vol.25 No.13: pp.1257-1278.
- 10. Choudhury, J. (2010), Performance impact of intellectual capital: a study of Indian IT sector, *International Journal of Business* and Management, Vol. 5, No. 9, pp. 72-80.
- 11. Cohen, S. and Kaimenakis, N. (2007), Intellectual capital and corporate performance in knowledge-intensive SMEs", *The Learning Organization*, Vol.14 No. 3, pp. 241-262.
- 12. Cooper, A.C., F.J. Gimeno-Gascon and C.Y. Woo (1994). Initial human and financial capital as predictors of new venture performance, *Journal of Business Venturing*. Vol.9 No.1. pp.371-395.
- 13. De Castro, G.M. and Sáez, P.L. (2008). Intellectual capital in high-tech firms the case of Spain. *Journal of Intellectual Capital*, Vol. 9 No. 1, pp. 25-36.
- 14. Durst, S. (2008). The relevance of intangible assets in German SMEs, Journal of Intellectual Capital, Vol. 9 No. 3, pp. 410-432.
- 15. Edvinsson, L. and Malone, M.S. (1997). Intellectual Capital: Realizing your Company's True Value by Finding its Hidden Brainpower, Harper Business, New York, NY.
- 16. Fukuyama F., (1997). Zaufanie. Kapitał, społeczny a droga do dobrobytu. PWN, Warszawa-Wrocław.
- 17. Halim, M.A.S.A., Mat, A.C., and Aziz, W.A.W.A., (2011). The impact of enterpreunerial motivation toward business performance among SMEs in creative industry. *Elixir Marketing Management*. Vol.35 No.1. pp. 2764-2767.
- 18. Hasoni, A. (2008). Intellectual capital and competitive advantage: the relation and effect field study at general company for mechanistic industry. *Alqadisiya Journal of Administrative and Economic Sciences*.. Vol.10 No.1, pp.98-121.
- Ismail, M.D., Domila, A.K.A, Isab, A.M., (2014). Managerial Competence, Relationship Quality and Competitive Advantage among SME Exporters. *Procedia - Social and Behavioral Sciences*. Vol.115 pp.138–146
- 20. J.S. Coleman, (1988). Social Capital in the Creation of Human Capital. The American Journal of Sociology, No. 94. p. 95-120.
- Jardon, C.M. and Martos, M.S. (2009). Intellectual capital and performance in wood industries of Argentina. *Journal of Intellectual Capital*, Vol. 10 No. 4, pp. 600-616.
- 22. Junita, A., Erlina; Erwin A; Muda, I & Abdullah, S. (2018). Influence of budget participation and leadership style against rebudgeting on work unit of apparatus, *Journal of the Academy of Business and Retail Management*. Vol.13 No.02, pp.272-282. https://doi.org/10.24052/JBRMR/V13IS02/ART-25.
- 23. Khalique M and Md. Isa. A.H, (2014). Intellectual Capital in SMEs Operating in Boutique Sector in Kuching, Malaysia, *The IUP Journal of Management Research*, Vol. 13, No. 2. pp.56-69.
- 24. Khalique M., Md Isa. A.H, and Shaari. J.A.N (2013). Predicting the Impact of Intelectual Capital Management on the Performance of SMEs in Electronics Industry in Kuching, Sarawal, *The IUP Journal of Knowledge Management*, Vol. 11, No.4. pp.78-89.
- 25. Lesser, E. and Prusak, L.(1999). Communities of Practice, Social Capital Organizational Knowledge, IBM-Institute Knowledge Management, Cambridge, MA.
- Mahmood, R., and Hanafi, N., (2013). Entrepreneurial Orientation and Business Performance of Women–Owned Small and Medium Enterprises in Malaysia : Competitve Advantage as a Mediated, *International Journal of Business and Social Science*. Vol.4 No.1. pp. 311-325.

## [Volume 8, Issue 2(19), 2019]

- 27. Majeed. S., (2011). The Impact of competitive Advantage on Organization Performance, *European Journal of Business and Management*, Vol.3 No.4, pp.191-196.
- 28. McElroy, M.W. (2002). Social innovation capital, Journal of Intellectual Capital, Vol. 3 No. 1, pp. 30-39.
- 29. McFadyen, M.A.; Cannella Jr., A.A. (2004). Social capital and knowledge creation: diminishing returns of the number and strength of exchange relationships. *Academy of Management Journal*, Vol. 47, No. 5, pp. 735-746.
- Memon, M.A., Mangi, R.A., Rohra, C.L. (2009). Human Capital a Source of Competitive Advantage "Ideas for Strategic Leadership", Australian Journal of Basic and Applied Sciences, Vol.3 No.4, pp.4182–4189.
- 31. Muda, Salwa and Rahman, M.R.C.A., (2015). SMEs Performance: Does Intellectual Capital Matter?. *International Journal of Administration and Governance*, 1(3). pp: 5-10.
- 32. N. Lin, (2001). Social Capital: A Theory of Social Structure and Action, Cambridge University Press, Cambridge.
- Nahapiet, J. and Ghoshal, S. (1998). Social capital intellectual capital and the organizational advantage", Academy of Management Review, Vol. 23 No. 2, pp. 242-266.
- 34. Odeh, Belal. (2014). The role of social capital in achieving a competitive advantage . Alanbar University. Journal for Administrative and Economic Sciences. Vol.6 No.11, pp.255-272.
- 35. P. Bourdieu, The Forms of Capital, (1986). *Handbook of Theory and Research for the Sociology of Education*, (ed.) J.G. Richardson, Greenwood Press, New York. p. 248.
- 36. P. Dasgupta, (2005) The Economics of Social Capital. Working Paper, University of Cambridge, Cambridge, pp. 12-13.
- 37. Pennings, L., K. Lee and A. van Witteloostuijn (1998). Human capital, social capital, and firm dissolution. Academy of Management Journal, 425-440.
- 38. Porter M. E. (1990). The Competitive Advantage of Nations, Macmillan, London.
- 39. Praag, C.M. van (2002). Business Survival and Success of Young Small Business Owners: An Empirical Analysis", Small Business Economics, forthcoming.
- Praag, C.M. van and J.S Cramer (2001). The roots of entrepreneurship and labor demand: individual ability and low risk aversion", *Economica*. Vol. 269 No.1, pp. 45-62.
- Pratono .A, Saputra .R, & Pudjibudojo .J.(1990). The Social Capital, Marketing Capability and Competitive Advantage: Evident from Indonesian SMEs, Proc. ISSC. 2016. Conf. on International Soft Science, Future academy, UK, 1-6.
- 42. R.D. Putnam, Bowling Alone. (2000). *The Collapse and Revival of American Community*, Simon and Schuster, New York 2000, p. 19.
- 43. Raduan, C.R, .V,J,A,H & I,A,I., (2009), A Conceptual Framework of The Relationship Between Org Resources, Capabilities, System, Competitive Advantage and Performance Research, *Journal of International Studies*, Vol 15. No 2, page 45-48.
- 44. Rekarti, Endi., Doktoralina, C.M., (2017), Improving Business Performance: A Proposed Model for SMEs. *European Research Studies Journal*. Volume XX, Issue 3A. pp. 613-623.
- 45. Shane, S., Locke, E.A., and Collins, C.T. (2003). Entrepreneurial Motivation, *Human Resources Management Review*, 13(2), pp.25-279
- Smith, K. G.; Collins, C. J.; Clark, K. D. (2005). Existing knowledge, knowledge creation capability, and the rate of new product introduction in high-technology firms. Academy of Management Journal. Vol.48, No. 2, pp. 346-357.
- 47. Stewart, Ts. (1998), Intellectual Capital: The New Wealth of Organizations, Nicolas Brealey Publishing, London.
- 48. St-Pierre, J. and Audet, J. (2011). Intangible assets and performance: analysis on manufacturing SMEs. *Journal of Intellectual Capital*, Vol. 12 No. 2, pp. 202-223.
- 49. Subramaniam, M. and Youndt, M.A. (2005). The influence of intellectual capital on the type of innovative capabilities, *Academy of Management Journal*, Vol. 48 No. 3, pp. 450-463.
- Supeno. H., Sudharma. M., Aisyah.S and Laksamana. A,(2015). The Effect of Inttelectual Capital, Strategic Flexibility, and Micro-Scaled Enteprises (SMEs) in Gerbangkertosusila Region, East Java, *International Business and Management*, Vol 11, No.1. pp. 91-116.
- 51. Uzzi, B.; Gillespie, J. J. (2002). Knowledge spillover in corporate financing networks: Embeddedness and the firm's debt performance. *Strategic Management Journal*. Vol.23. No.7, pp.595-618,
- 52. Xiang, J.(2009). Social capital, innovation and sustainable competitive advantages-empirical study based on dynamic capabilities in real estate industry. Unpublished doctoral dissertation, Wuhan University, China.
- 53. Yahya, I, Hasibuan, R.P.S., Z.B.Torong & Muda, I. (2018). Factors That Influence Success Implementation of Government Accounting Standard (SAP) Based On Acrual In The Government of The Districts/Cities In North Sumatera Province. *Journal of Management Information and Decision Sciences*. 21(1). pp.1-14. https://www.abacademies.org/articles/Factors-that-influence-successimplementation-of-government-accounting-standard-(sap)-based-on-accrual-1532-5806-21-1-109.pdf
- 54. Yeoh, P. (2004). International Learning: antecedents and performance implications among newly internationalizing companies in an exporting context," *International Marketing Review*, Vol.21 No.4/5, pp.511-535.